

RESEARCH TEAM

DAILY TECHNICAL REPORT

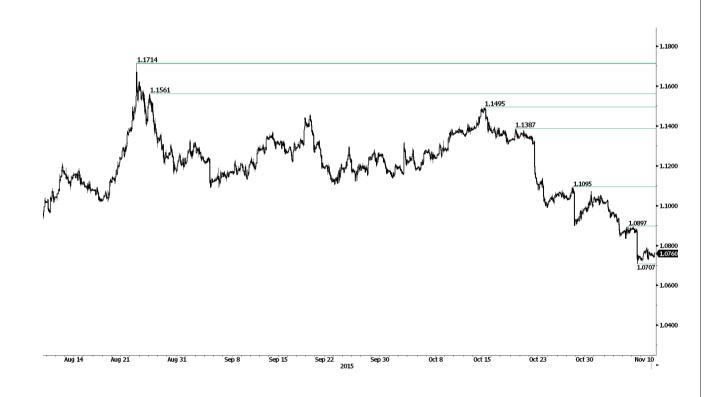
10 November 2015

DISCLAIMER & DISCLOSURES Please read the disclaimer and the disclosures which can be found at the end of this report



10 November 2015

EUR / USD



Consolidating.

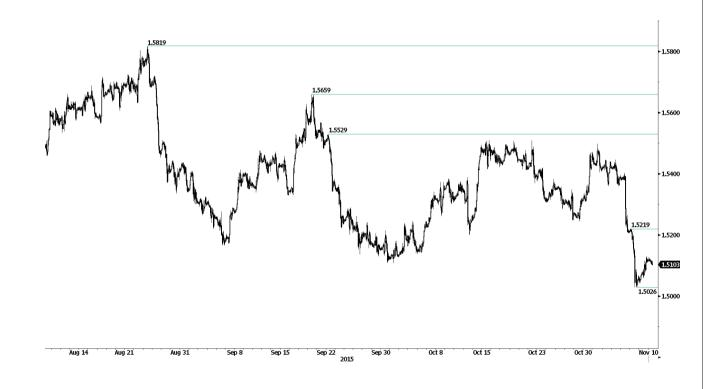
• EUR/USD is now moving sideways. Hourly resistance lies at 1.0897 (05/11/2015 high) and hourly support can be found at 1.0707 (06/11/2015 low). Stronger resistance stands at 1.1095 (28/10/2015 high. Expected retracement of the pair above 1.0800.

• In the longer term, the technical structure favours a bearish bias as long as resistance holds. Key resistance is located region at 1.1453 (range high) and 1.1640 (11/11/2005 low) is likely to cap any price appreciation. The current technical deteriorations favours a gradual decline towards the support at 1.0504 (21/03/2003 low).



10 November 2015

GBP / USD



Sideways price action.

• GBP/USD has bounced back and is now consolidating. Hourly support can be found at 1.5026 (06/11/2015 low). Hourly resistance stands at 1.5219 (05/11/2015 high). Expected further consolidation.

• The long-term technical pattern is negative and favours a further decline towards the key support at 1.5089, as long as prices remain below the resistance at 1.5340/64 (04/11/2015 low see also the 200 day moving average). However, the general oversold conditions and the recent pick-up in buying interest pave the way for a rebound.



10 November 2015

USD / JPY



Bullish momentum.

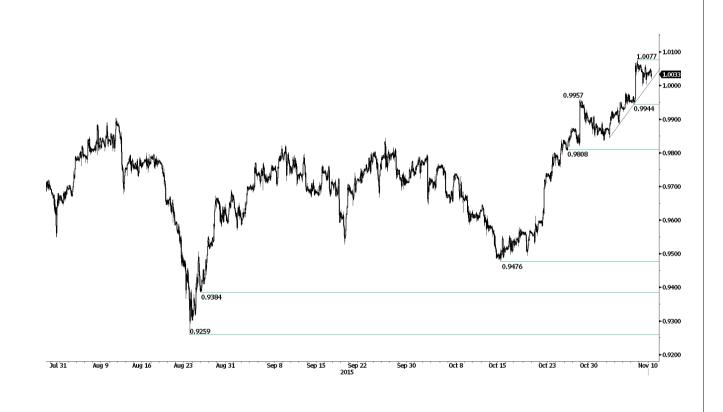
• USD/JPY continues to improve. Hourly resistance lies at 123.60 (09/11/2015 high). The short-term technical structure favours a further rise. Strong support lies at 120.80 (22/10/2015 low).

• A long-term bullish bias is favored as long as the strong support at 115.57 (16/12/2014 low) holds. A gradual rise towards the major resistance at 135.15 (01/02/2002 high) is favored. A key support can be found at 116.18 (24/08/2015 low).



10 November 2015

USD / CHF



Holding above psychological level at 1.0000.

• USD/CHF is consolidating above 1.0000, confirming an increasing buying interest. The technical structure is still looking for further bullish momentum. Hourly support is given at 0.9944 (06/11/2015 low). Expected to show continued increase.

• In the long-term, the pair has broken resistance at 0.9448 and key resistance at 0.9957 suggesting further uptrend. Key support can be found 0.8986 (30/01/2015 low). As long as these levels hold, a long term bullish bias is favoured.



10 November 2015

USD / CAD



Consolidating.

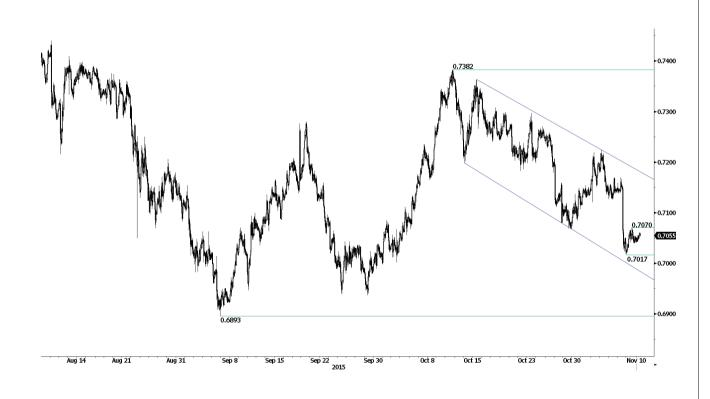
• USD/CAD is in an upside momentum confirming the end of the persistent selling pressures. Resistance can be found at 1.3318 (06/11/2015 high). Significant supports stand at 1.2949 (Fibo 38% retracement level). Expected to further increase.

• In the longer term, the break of the key resistance at 1.3065 (13/03/2009 high) has indicated increasing buying pressures, which favours further medium-term strengthening. Support can be found at 1.2832 (15/10/2015 low) then 1.1731 (06/01/2015 low).



10 November 2015

AUD / USD



Sideways price action.

• AUD/USD is still in the downtrend channel. Hourly support lies at 0.7017 (08/11/2015 low). Hourly resistance can be found at 0.7070 (09/11/2015 high). Expected monitoring of the support implied by the lower bound of the downtrend channel.

• In the long-term, there is no sign to suggest the end of the current downtrend. Key supports stand at 0.6009 (31/10/2008 low) . A break of the key resistance at 0.8295 (15/01/2015 high) is needed to invalidate our long-term bearish view. In addition, we still note that the pair remains well below the 200-dma which confirms selling pressures.



10 November 2015

GBP / JPY



Riding uptrend channel.

• GBP/JPY is pushing higher after testing support implied by the lower bound of the uptrend channel. Break of the channel's support would suggest a deeper corrective phase. Stronger support stands at 180.24 (04/09/2015 low).

• In the long-term, the lack of any medium-term bearish reversal pattern favours a bullish bias. The successful test of the strong support at 175.51 (03/02/2015 low) signals persistent buying interest. Key resistances stand at 197.45 (26/09/2008 high). A major support area can be found between 169.51 (11/04/2014 low) and 167.78 (18/03/2014 low).



10 November 2015

EUR / JPY



Moving sideways.

• EUR/JPY is moving sideways under declining trendline. Hourly resistance is located at 137.45 (17/09/2015 high) and hourly support lies at 131.51 (06/11/2015 low).

• In the longer term, the break of the support at 130.15 validates a medium-term succession of lower highs and lower lows. As a result, the resistance at 149.78 (08/12/2014 high) has likely marked the end of the rise that started in July 2012. Key supports stand at 124.97 (13/06/2013 low) and 118.73 (25/02/2013 low). A key resistance can be found at 141.06 (04/06/2015 high).



10 November 2015

EUR / GBP



Weakening.

• EUR/GBP is declining. The technical structure is still negative. Monitor the support at 0.7026 (18/08/2015 low). Expected to show continued weakness.

• In the long-term, prices are in an underlying declining trend. The general oversold conditions suggest a limited medium-term downside potential. A key resistance lies at 0.7592 (03/02/2015 high).



10 November 2015

EUR / CHF



Weakening.

• EUR/CHF is pushing lower. A bearish bias is favoured given the recent lower highs. Hourly support lies at 1.0733 (28/08/2015 low). Resistance can be found at 1.0908 (declining channel resistance). Expected to monitor 1.0700.

• In the longer term, the technical structure remains negative as long as prices remain below the resistance at 1.1002 (02/09/2011 low). The ECB's QE programme is likely to cause persistent selling pressures on the euro, which should weigh on EUR/CHF. Supports can be found at 1.0184 (28/01/2015 low) and 1.0082 (27/01/2015 low).



10 November 2015

GOLD



Consolidating.

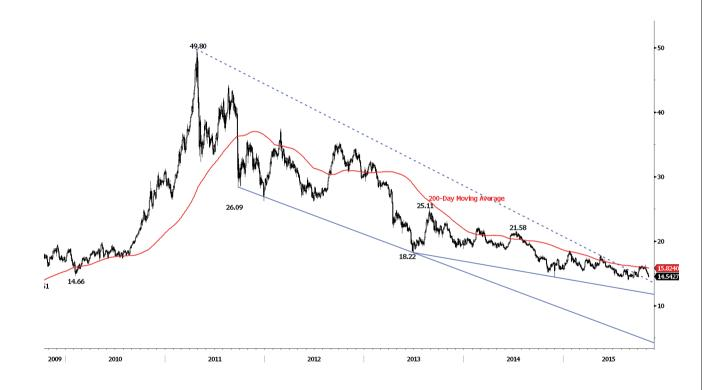
• Gold is now pausing. Te short-term technical structure remains negative. Short-term support region can be found at 1085 (06/11/2015 low). Hourly resistance is given at 1110 (06/11/2015 high). Expected to show continued weakness.

• In the long-term, the underlying downtrend (see declining channel) continues to favour a bearish bias. A break of theresistance at 1223 is needed to suggest something more than a temporary rebound. A major support can be found at 1045 (05/02/2010 low).



10 November 2015

SILVER (in USD)



Declining.

• Silver has broken hourly support at 14.94 (05/11/2015 low). The potential medium-term base formation and the short-term challenge to range support favours a bearish bias. The resistance at 15.45 (declining channel) has thus far held. Expected to show continued weakness.

• In the long-term, the break of the major support area between 18.64 (30/05/2014 low) and 18.22 (28/06/2013 low) confirms an underlying downtrend. The strong support at 14.66 (05/02/2010 low) has been broken and prices have then consolidated. A key resistance stands at 18.89 (16/09/2014 high).



10 November 2015

DISCLAIMER

While every effort has been made to ensure that the data quoted and used for the research behind this document is reliable, there is no guarantee that it is correct, and Swissquote Bank and its subsidiaries can accept no liability whatsoever in respect of any errors or omissions, or regarding the accuracy, completeness or reliability of the information contained herein. This document does not constitute a recommendation to sell and/or buy any financial products and is not to be considered as a solicitation and/or an offer to enter into any transaction. This document is a piece of economic research and is not intended to constitute investment advice, nor to solicit dealing in securities or in any other kind of investments.

Although every investment involves some degree of risk, the risk of loss trading off-exchange forex contracts can be substantial. Therefore if you are considering trading in this market, you should be aware of the risks associated with this product so you can make an informed decision prior to investing. The material presented here is not to be construed as trading advice or strategy. Swissquote Bank makes a strong effort to use reliable, expansive information, but we make no representation that it is accurate or complete. In addition, we have no obligation to notify you when opinions or data in this material change. Any prices stated in this report are for information purposes only and do not represent valuations for individual securities or other instruments.

This report is for distribution only under such circumstances as may be permitted by applicable law. Nothing in this report constitutes a representation that any investment strategy or recommendation contained herein is suitable or appropriate to a recipient's individual circumstances or otherwise constitutes a personal recommendation. It is published solely for information purposes, it does not constitute an advertisement and is not to be construed as a solicitation or an offer to buy or sell any securities or related financial instruments in any jurisdiction. No representation or warranty, either express or implied, is provided in relation to the accuracy, completeness or reliability of the information contained herein, except with respect to information concerning Swissquote Bank, its subsidiaries and affiliates, nor is it intended to be a complete statement or summary of the securities, markets or developments referred to in the report. Swissquote Bank does not undertake that investors will obtain profits, nor will it share with investors any investment profits nor accept any liability for any investment losses. Investments involve risks and investors should exercise prudence in making their investment decisions. The report should not be regarded by recipients as a substitute for the exercise of their own judgment. Any opinions expressed in this report are for information purpose only and are subject to change without notice and may differ or be contrary to opinions expressed by other business areas or groups of Swissquote Bank as a result of using different assumptions and criteria. Swissquote Bank shall not be bound or liable for any transaction, result, gain or loss, based on this report, in whole or in part.

Research will initiate, update and cease coverage solely at the discretion of Swissquote Bank Strategy Desk. The analysis contained herein is based on numerous assumptions. Different assumptions could result in materially different results. The analyst(s) responsible for the preparation of this report may interact with trading desk personnel, sales personnel and other constituencies for the purpose of gathering, synthesizing and interpreting market information. Swissquote Bank is under no obligation to update or keep current the information contained herein and not liable for any result, gain or loss, based on this information, in whole or in part.

Swissquote Bank specifically prohibits the redistribution of this material in whole or in part without the written permission of Swissquote Bank and Swissquote Bank accepts no liability whatsoever for the actions of third parties in this respect. © Swissquote Bank 2014. All rights reserved.